

Product Specifications

1-Port 802.3bt PoE++ to 2-Port 802.3af/at Gigabit PoE Extender

IPOE-E302

Version 1.0

This document contains confidential proprietary information and is property of PLANET. The contents of this document should not be disclosed to unauthorized persons without the written consent of PLANET.

Change History:

Revision	Date	Author	Change List
Version 1.0	2019/12/05	Angeline	Initial release

Author	Angeline	Editor:	
Reviewed by:	Kent Kang	Approved by:	Kent Kang



1. PRODUCT DESCRIPTION



Outdoor 802.3bt PoE++ Solution for Breaking RJ45 100m Limitation

PLANET IPOE-E302 is an industrial IP67-rated 1-port 802.3bt PoE++ to 2-port 802.3bt/at Gigabit PoE Extender designed especially for point to multipoint PoE application. The IPOE-E302 can obtain a maximum of **95-watt** PoE power from **802.3bt PoE++** or **PoH** (Power over HDBASE-T) input port and supplies a maximum of 65-watt PoE power budget for 2 PoE output ports, extending both the **Gigabit Ethernet Data** and **802.3at Power over Ethernet** over the UTP cable. The IPOE-E302 provides a simple solution for adding PoE ports without running more cabling and achieves more flexible network applications without requiring an external power adapter.

Weather-proof RJ45 Ethernet Connector and Shielded Plug

The IPOE-E302 is ideal for installing an extended range of outdoor PoE devices such as outdoor PoE wireless access points, outdoor PoE IP cameras, outdoor PoE IP intercoms and much more. The IPOE-E302 is equipped with 3-port 10/100/1000BASE-T auto-negotiation RJ45 connectors and 3 waterproof cable glands for direct-attach applications. Assembled with waterproof cable gland, it can make the general RJ45 connector weather-proof and provides tight and strong connection, and ensures it comes with the industrial protection rating of IP67 capable of withstanding humidity, dirt, dust, shock, vibrations, heat and cold.

Environmentally-hardened Design


With industrial-level IP67-rated aluminum case, the IPOE-E302 provides a high level of immunity against electromagnetic interference, and is able to protect itself from dust and water ingress and to operate under the temperature range from -40 to 75 degrees C. All these features ensure the highest level of reliability for mission-critical applications in any difficult environment.



Plug and Play, and Easy Cabling Installation

The IPOE-E302 is quite easy to be installed by simply Plug and Play. It is used between a power source equipment (PSE) and a powered device (PD).

The IPOE-E302 is designed in a compact box containing three RJ45 ports, of which one "**PoE+++ Inn**" port functions as **PD** input and the other two "**PoE++ Outut**" ports on the other side function as **PSE** output. The "PoE OUT" port is also the power injector that transmits DC voltage over the Cat5/5e/6 cable and transfers data and power simultaneously to a remote PD without affecting the data transmission performance. It offers a cost-effective and quick solution to double the standard range of PoE from 100 to 200 meters.





2. PRODUCT FEATURES

Physical Port

- **3-port 10/100/1000BASE-T** Gigabit RJ45 interface
 - 1-port data + power input
 - 2-port data + power output

Power over Ethernet

- 1-port data + power input
 - Complies with IEEE 802.3bt PoE++ Type 4 standard PD
 - Compatible with PoH (Power over HDBASE-T) protocol
 - Backward compatible with IEEE 802.3at PoE+ end-span or mid-span PD
 - Supports PoE input power up to 95 watts
- 2-port data + power output
 - Complies with IEEE 802.3at Power over Ethernet end-span PSE
 - Up to 2 IEEE 802.3af/802.3at PoE devices powered
 - Supports total PoE budget up to 65 watts for 2 PoE output ports
 - Auto detects powered device (PD)
- Extends the range of PoE to an additional 100 meters (328ft.)
- Forwards both Ethernet **data** and **PoE** power to remote device

Layer 2 Features

- Hardware-based 10/100Mbps, half / full duplex and 1000Mbps full duplex mode, flow control, auto-negotiation and auto MDI/MDI-X
- Features Store-and-Forward mode with wire-speed filtering and forwarding rates
- IEEE 802.3x flow control for full duplex operation and back pressure for half duplex operation
- Integrates address look-up engine, supporting 2K absolute MAC addresses
- 9K jumbo frame support in 1000Mbps duplex mode
- Automatic address learning and address aging

Industrial Case and Installation

- IP67-rated aluminum case
- Wall-mount design
- Supports 6KV DC Ethernet ESD protection
- -40 to 75 degrees C operating temperature
- No external power cable required for installation
- Plug and Play installation



3. PRODUCT SPECIFICATIONS

3.1 MAIN COMPONENTS

Switch ASIC:	MediaTek MD7530D	
PD Chipset:	Ti TPS2373-4	x 1
PSE Chipset:	Ti TPS23861	x 1

3.2 FUNCTION SPECIFICATIONS

Model	IPOE-E302	
Hardware Specifications		
Network Connector	PoE in Port 1 x 10/100/1000BASE-T Ethernet with 802.3bt PoE++ "Data + DC" in, auto MDI/MDI-X, auto-negotiation RJ45 connector PoE out Port	
	2 x 10/100/1000BASE-T Ethernet with IEEE 802.3af/at PoE " Data + DC " out, auto MDI/MDI-X, auto-negotiation RJ45 connector	
Switch Architecture	Store-and-Forward switch architecture	
MAC Address Table	2K MAC address table with auto learning function	
Data Buffer	1Mbit	
Switch Fabric	6Gbps	
Switch Throughput	4.46Mpps @ 64Bytes	
Flow Control	IEEE 802.3x pause frame for full duplex Back pressure for half duplex	
Jumbo Frame	9Kbytes	
ESD Protection Air 8KV DC Contact 6KV DC		
Surge Protection	6KV	
Enclosure	IP67-rated and IK10 aluminum metal case	
Installation	Wall-mount ear	
LED Display	Link/ACT LED x 3	
Dimensions (W x D x H)	150 x 43.8 x 72.94 mm (W x D x H) 169.85 x 43.8 x 72.94 mm (W x D x H), with cable gland	
Weight	339g 372g (with three waterproof cable glands)	
Power Consumption	97 watts/331.6BTU (Full loading with PoE function)	
Power over Ethernet		
PoE Standard	PoE in Port IEEE 802.3bt PoE++ Type 4 standard PD 	



	 PoH (Power over HDBASE-T) 	
	 IEEE 802.3at PoE+ end-span/mid-span PD 	
	Per PoE out Port	
	IEEE 802.3at PoE+ mid-span PSE	
	PoE in Port	
	50~57V DC, max. 95 watts	
PoE Power	44~50V DC, max. 30 watts	
	Per PoE out Port	
	48~56V DC, max. 30 watts	
	PoE in Port	
Devuer Din Assimument	1/2(-), 3/6(+), 4/5(+), 7/8(-) or 1/2(+), 3/6(-), 4/5(+), 7/8(-)	
Power Pin Assignment	Per PoE out Port	
	4/5(+), 7/8(-)	
	60 watts (max.) @ 802.3bt PoE++ input	
	65 watts (max.) @ PoH input	
PoE Power Budget	30 watts (max.) @ IEEE 802.3at PoE+ input	
	No support @ IEEE 802.3af PoE input	
Standards Conformance	e	
Regulatory	FCC Part 15 Class A	
Compliance	CE	
	IEC 60068-2-32 (Free fall)	
Stability Testing	IEC 60068-2-27 (Shock)	
	IEC 60068-2-6 (Vibration)	
	IEEE 802.3 Ethernet	
	IEEE 802.3u Fast Ethernet	
	IEEE 802.3ab Gigabit Ethernet	
Standards Compliance	IEEE 802.3x Flow Control	
	IEEE 802.3af Power over Ethernet	
	IEEE 802.3at Power over Ethernet Plus	
	IEEE 802.3bt Power over Ethernet Plus Plus	
Environment		
	Temperature: -40 ~ 75 degrees C	
Operating	Relative Humidity: 5 ~ 95% (non-condensing)	
Storage	Temperature: -40 ~ 85 degrees C Relative Humidity: 5 ~ 95% (non-condensing)	



3.3 PHYSICAL SPECIFICATIONS:

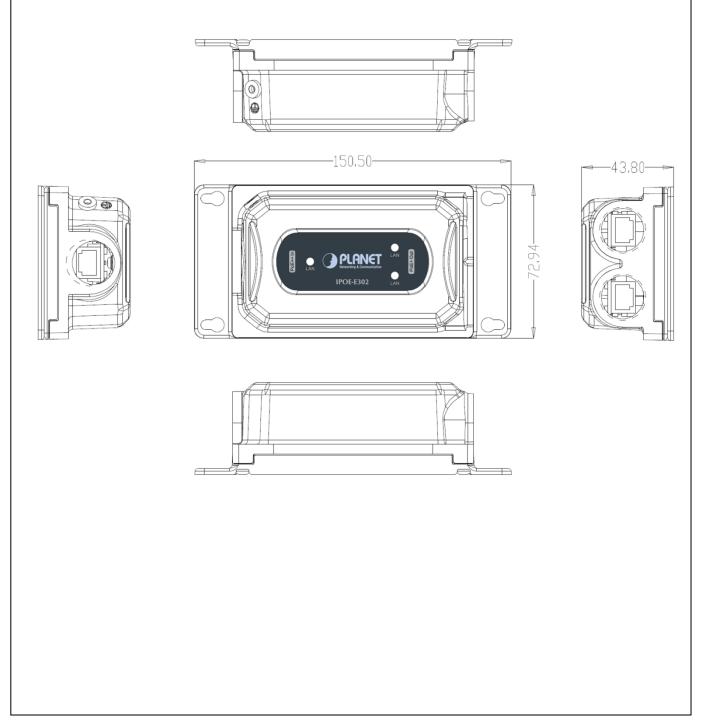
Dimensions:

150 x 43.8 x 72.94 mm (W x D x H) 169.85 x 43.8 x 72.94 mm (W x D x H), with cable gland

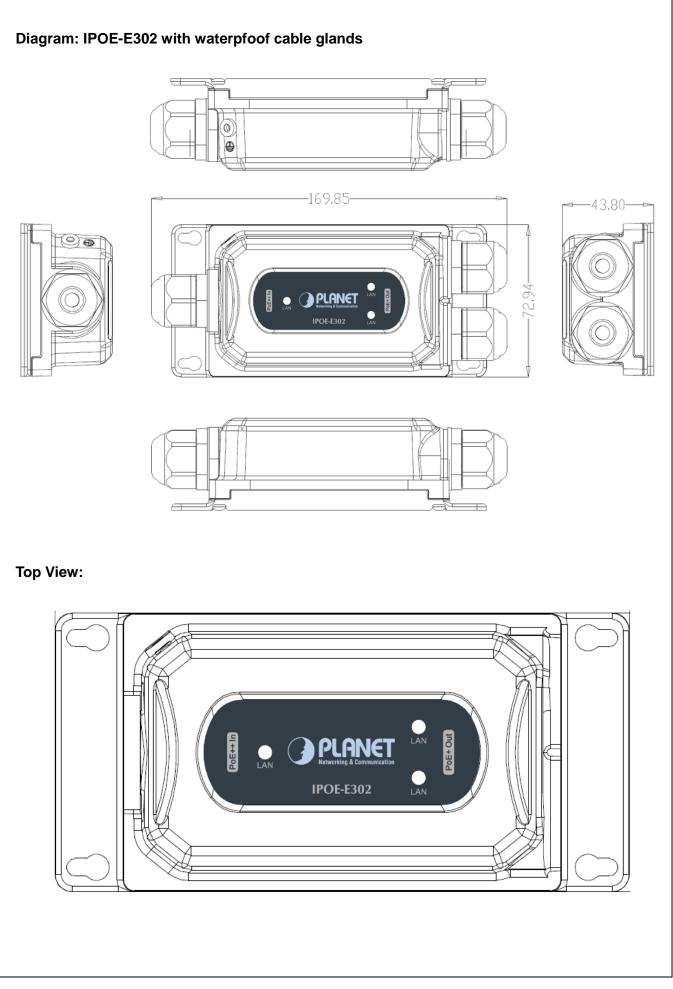
Weight:

339g 372g(with three waterproof cable glands)

Diagram:









LED Definition:

> PoE Input Port

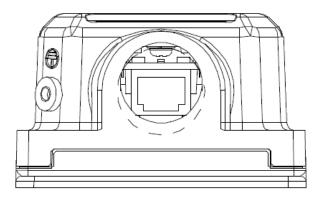
LED	Color	Function
		Light to indicate the port is linked up.
LNK/ACT	Green	Blink to indicate that the IPOE-E302 is actively sending or receiving data over that port.

> Per PoE Output Port

LED	Color	Function
Light to indicate the port is linked up.		Light to indicate the port is linked up.
LNK/ACT	Green	Blink to indicate that the IPOE-E302 is actively sending or receiving data over that port.

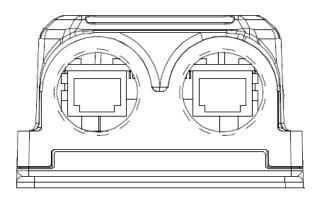
PoE++ In Port:

1 x IEEE 802.3bt PoE++ PD RJ45 port



PoE+ Out Port:

2 x IEEE 802.3at PoE+ PSE RJ45 ports





3.4 ENVIRONMENTAL SPECIFICATIONS

Operating:

Temperature: -40°C ~75 degrees C

Relative Humidity: 5% ~ 95% (non-condensing)

Storage:

Temperature: -40°C ~85 degrees C

Relative Humidity: 5% ~ 95% (non-condensing)

3.5 ELECTRICAL SPECIFICATIONS

	System on (No loading)	Ethernet full loading	Ethernet + Power full loading
802.3bt PoE++ Type 4 PSE (55VDC)	1.2 watts	1.8 watts	69.8 watts

3.6 REGULATORY COMPLIANCE

- FCC Part 15 Class A
- CE

- Stability Testing:
 - IEC60068-2-32 (Free Fall)
 - IEC60068-2-27 (Shock)
 - IEC60068-2-6 (Vibration)

3.7 RELIABILITY

MTBF > 100,000Hrs @ 25 degrees C



3.8 BASIC PACKAGING

☑ Industrial Power over Ethernet Extender	x 1
🗹 User's Manual	x 1
☑ Waterproof Cable Gland	х З

3.9 PACKING INFORMATION

Box Dimensions (W x D x H):	240 x 186 x 84 mm
Gross Weight:	0.59 kg
Carton Dimensions (W x D x H):	450 x 264 x 390 mm
Total Weight:	6.7 kg
Quantity:	10pcs per carton