

PHOTOVOLTAIC MODULE AS-M1444 (M10 CELLS)





540- 550 Wp 144 MONOCRYSTALLINE HALF-CUT CELLS

AEG solar modules combine the most advanced technology with high reliability in manufacture to offer you a product meant for high achievements.



OPTIMIZED DESIGN MAXIMUM EFFICIENCY

AEG solar modules with half-cut cells (M10) and multibusbar technology are designed to maximize efficiency and plant performance. The extra-long cables allow more installation flexibility and comfort.



EXTENSIVE WARRANTIES, EXTRA PEACE OF MIND

Thanks to their outstanding manufacturing quality, AEG High Efficiency modules (glass-backsheet) are covered by 15 years warranty on the product and 25 years warranty on performance. For extra peace of mind, product warranty can optionally be extended to 20 years.

COMPREHENSIVELY CERTIFIED

AEG solar modules and production facilities are compliant with the the latest standards to guarantee safety and reliability. Production facilities are certified according to ISO 9001, ISO 14001 and OHSAS 18001. AEG solar products are certified among others by:







www.aeg-industrialsolar.de

HIGH EFFICIENCY SERIES



PRODUCT NAMECODE (PNC)

AS-M1444-H(M10)-540/545/550, silver frame AS-M1444Z-H(M10)-540/545/550, black frame

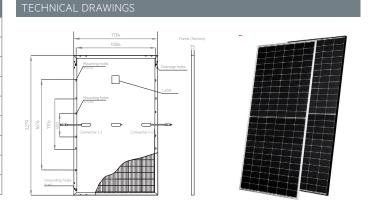


AS-M1444-H(M10-CELLS)

PRODUCT SERIES & NAMECODE (PNC)	
AEG HIGH EFFICIENCY SERIES	
AS-M1444-H(M10)-540/545/550/HV, silver frame	
AS-M1444Z-H(M10)-540/545/550/HV, black frame	

CERTIFICATIONS	
System	ISO 9001, ISO 14001, OHSAS 18001
Product	IEC 61215-1/-2:2016, IEC61215-1-1:2016
	IEC 61730-1/-2:2016


ELECTRICAL CHARACTERISTIC	LECTRICAL CHARACTERISTICS AT STC12			
Nominal Power (Pmax)	[Wp]	540	545	550
Power Sorting ³	[Wp]	-0/+5	-0/+5	-0/+5
Maximum Power Voltage (Vmp)	[V]	41.70	41.92	42.11
Maximum Power Current (Imp)	[A]	12.95	13.00	13.06
Open Circuit Voltage (Voc)	[V]	49.95	50.04	50.28
Short Circuit Current (Isc)	[A]	13.78	13.84	13.90
Module Efficiency (nm)	[%]	20.9	21.1	21.3
Maximum System Voltage	[V]	1500	1500	1500
Series Fuse Maximum Rating	[A]	25	25	25




MECHANICAL CHARACTERISTICS			
Solar cells	monocrystalline [pcs]	144	
	Dimensions [mm]	M10 Half-cut [182 x 91]	
Front along	high-transparency	Transparent	
Front glass	Thickness [mm] / [in]	3.2 / 0.126	
Backsheet	White		
Encapsulant	EVA	Transparent	
Frame	Anodized aluminum alloy	Silver or black	
Junction box	Split-type		
Junction box	Bypass diodes	3	
UV-resistant	Length [mm] / [in]	1400 / 55.12	
cables	Section [mm ²]	4	
Connectors	MC4	compatible	
Dimensions	HxLxW [mm]	2279 x 1134 x 35	
Dimensions	HxLxW [in]	89.72 x 44.65 x 1.38	
Weight	[kg] / [lbs]	27 / 59.51	
Maximum load	Wind / Snow [Pa]	2400 / 5400	

TEMPERATURE CHARACTERISTICS			
NMOT	[°C]	45±2	
Pmax Temp. Coefficient (γ)	[%/°C]	-0.354	
Voc Temp. Coefficient (β)	[%/°C]	-0.266	
Isc Temp.Coefficient (α)	[%/°C]	0.046	
Operating temperature	[°C]	-40~+85	

I/V CURVES - IRRADIANCES





PACKAGING		
Packing configuration	[pcs/pallet]	31
Loading capacity	[pcs/40 ft container]	620

WARRANTIES		
Product warranty	[years]	15 (opt. ext. to 20)
Performance warranty (linear) ⁵	[years]	25

CONTACT

SOLSOL s.r.o

Králova 298/4 | Brno 616 00 | Czech Republic

7 c. . . 12 0 7 7 3 7 0 7 3 7 1 1 1 1 1 1 1 3 1 1 2 3 3 3 1 3

www.solsol.cz

1-Standard Test Conditions (STC): Irradiance 1000 W/m² Air Mass AM = 15 Cell Temperature 25°C)

2-Measurement tolerances (IEC 61215:2016): Pmax±3%, Voc±2%, Isc±2'

3-AEG photovoltaic modules are classified according to a principle of positive power tolerance: the Power Output measured at STC of the delivered modules exceeds their assigned Nameplate Nominal Power

4-NMOT: Nominal operating temperature of module, Irradiance 800 W/m², Wind Speed 1m/s; Ambient Temperature 20°C, Air Mass AM=1.5

-(HE/GB)No less than 98% of the minimum "Peak Power at STC" in the first year; power output decline no more than 0.55% per year

5-Dimensions in the technical picture are expressed in mm with tolerance ±2 mm (±0.079 °) Version 202112 VOEN

Solar Solutions GmbH. Specifications in this datasheet are subject to change without notice.